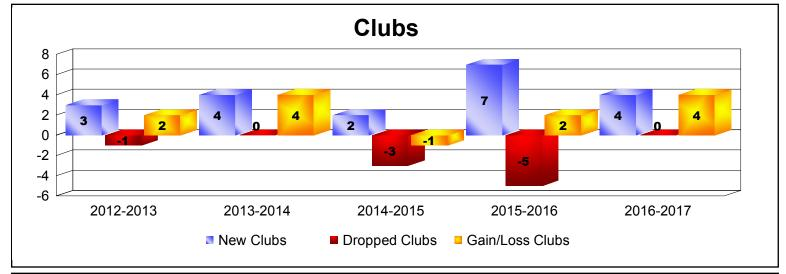
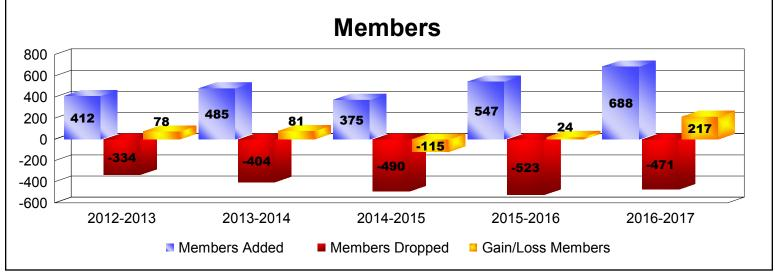
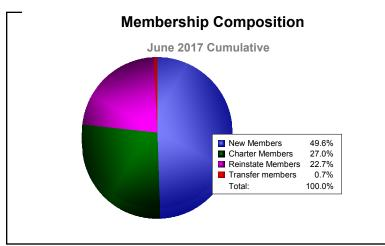
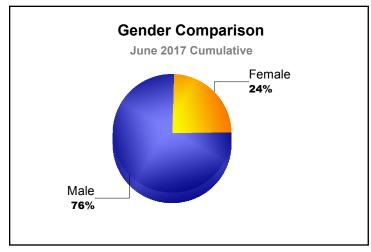
District 3233 C
As of June 2017 Cumulative

| Year | New Clubs | Dropped Clubs | Gain/ Loss Clubs | New Members | Charter Members | Reinstate Members | Transfer Members | Total Member Added | Total Members Dropped | Gain/ Loss Members |
|-----------|--------------|------------------|------------------------|----------------|--------------------|----------------------|---------------------|--------------------------|-----------------------------|--------------------------|
| 2012-2013 | 3 | -1 | 2 | 308 | 87 | 10 | 7 | 412 | -334 | 78 |
| 2013-2014 | 4 | 0 | 4 | 288 | 102 | 83 | 12 | 485 | -404 | 81 |
| 2014-2015 | 2 | -3 | -1 | 235 | 87 | 49 | 4 | 375 | -490 | -115 |
| 2015-2016 | 7 | -5 | 2 | 265 | 192 | 88 | 2 | 547 | -523 | 24 |
| 2016-2017 | 4 | 0 | 4 | 341 | 186 | 156 | 5 | 688 | -471 | 217 |
| Average | 4 | -2 | 2 | 287 | 131 | 77 | 6 | 501 | -444 | 57 |









MBR0065 Page 1 of 1 7/21/2017 12:52:05PM